Outsulite[®] Securock[®] ExoAir[®] 430 Panel System

Prefabricated, Insulated, Light Gauge Steel Stud Exterior Wall Panels with an Air/Water Barrier



Outsulite[®] Securock[®] ExoAir[®] 430 Panel System Installation Details

Table of Contents

Detail

OUTSULITE SECUROCK EXOAIR 430 PANEL SYSTEM	OSL SE430-1
BOARD JOINT AND FASTENER TREATMENT	OSL SE430-2
ROUGH OPENING PREPARATION AND	OSL SE430-3
FLASHING INTEGRATION	
EPS BOARD INSTALLATION	OSL SE430-4
EPS PREPARATION AT WALL PENETRATIONS	OSL SE430-5
TERMINATION AT SLAB ON GRADE	OSL SE430-6
TERMINATION AT OPENINGS	OSL SE430-7
HEAD / SILL FLASHING INTEGRATION	OSL SE430-8
INSIDE / OUTSIDE CORNERS	OSL SE430-9
HORIZONTAL PANEL CONNECTION	OSL SE430-10
HORIZONTAL PANEL JOINT	OSL SE430-11
VERTICAL PANEL JOINT	OSL SE430-12
PARAPET PANEL - METAL COPING	OSL SE430-13
PENETRATIONS	OSL SE430-14
FASTENER THROUGH SYSTEM	OSL SE430-15
AESTHETIC REVEALS	OSL SE430-16
EPS SHAPE	OSL SE430-17

NOTE:

NOTE: DRYVIT, TREMCO AND USG MAKES NO REPRESENTATION REGARDING CONFORMITY OF ITS SUGGESTIONS TO MODEL BUILDING CODES, ENGINEERING CRITERIA, SPECIFIC APPLICATIONS, OR PROJECT LOCATIONS. ALL COMPONENTS INDICATED IN ILLUSTRATIONS, AS WELL AS OTHERS THAT MAY BE REQUIRED FOR THE INTEGRITY OF THE SYSTEM SHALL BE DESIGNED, DETAILED, AND ENGINEERED BY REPRESENTATIVES OF THE ARCHITECT, OWNER, OR CONTRACTOR TO BE IN CONFORMANCE WITH MODEL CODES, ARCHITECTURAL, AND ENGINEERING REQUIREMENTS PERTAINING TO SPECIFIC BUILDING PROJECTS.

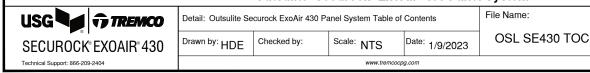
DRYVIT, TREMCO AND USG MAKE NO WARRANTY, EXPRESSED OR IMPLIED, AS TO THE ARCHITECTURAL DESIGN, ENGINEERING, OR WORKMANSHIP OF PROJECTS UTILIZING DRYVIT SYSTEMS OR PRODUCTS.

THE LIABILITIES OF DRYVIT, TREMCO AND USG SHALL BE AS STATED IN THE DRYVIT STANDARD WARRANTY. CONTACT DRYVIT, TREMCO AND USG FOR A FULL AND COMPLETE COPY OF THE WARRANTY.

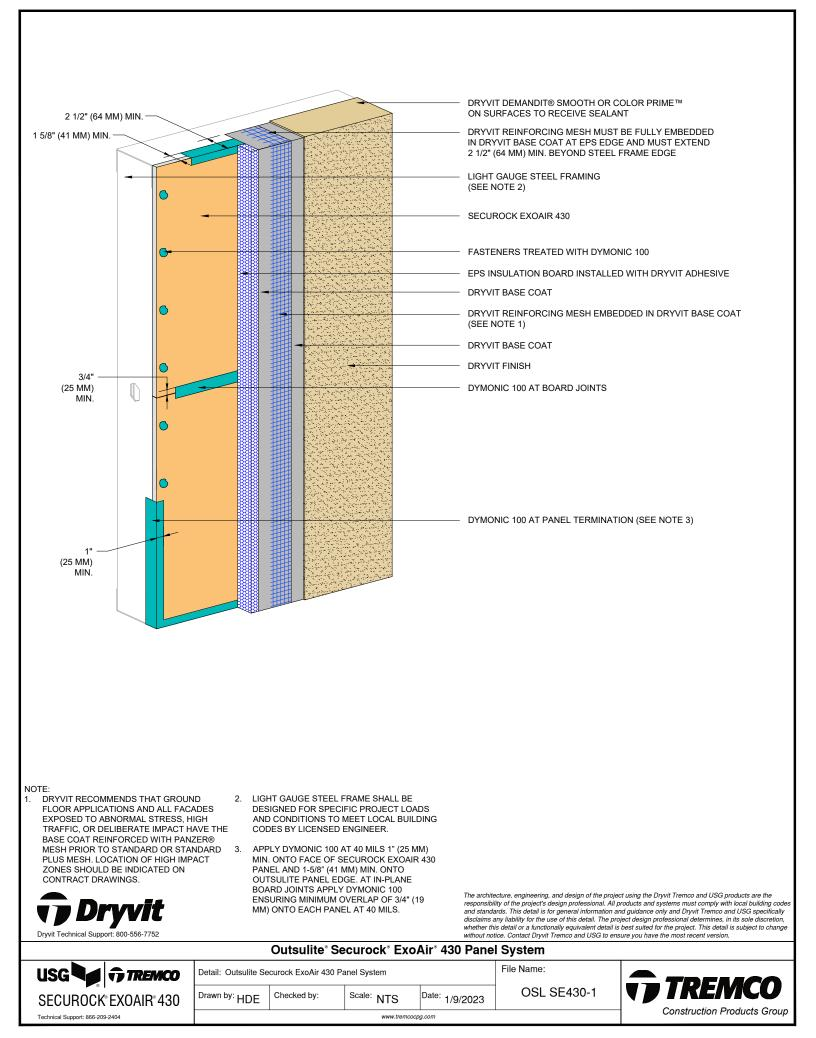


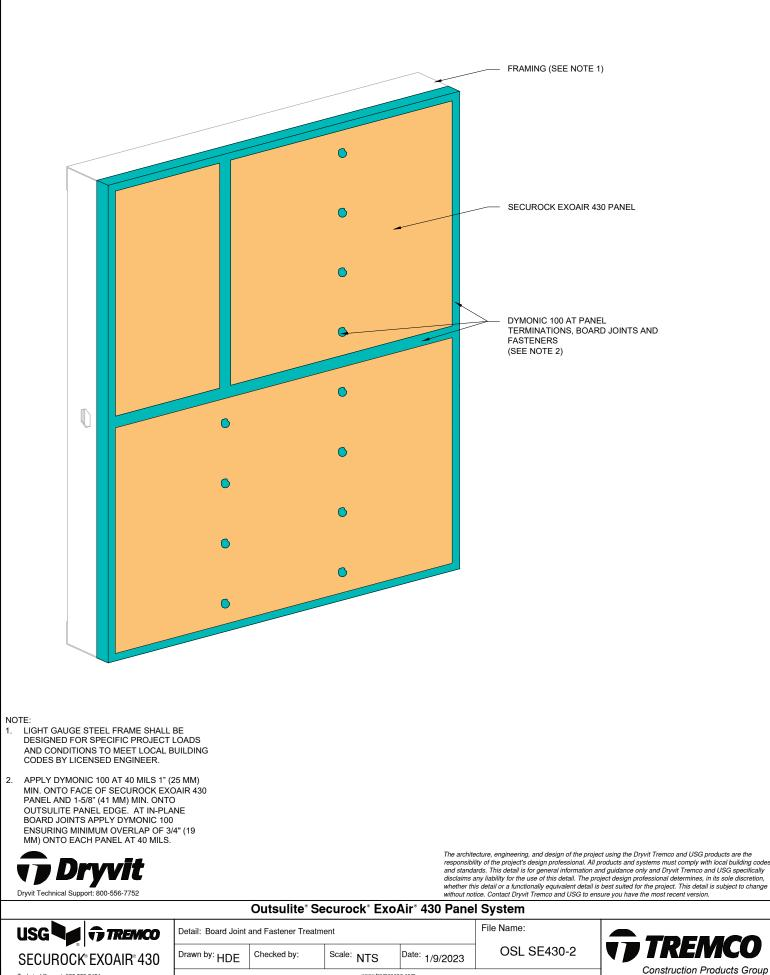
The architecture, engineering, and design of the project using the Dryvit Tremco and USG products are the responsibility of the projects design professional. All products and systems must comply with local building codes and standards. This detail is for general information and guidance only and Dryvit Tremco and USG specifically disclaims any liability for the use of this detail. The project design professional determines, in its sole discretion, whether this detail or a functionally equivalent detail is best suited for the project. This detail is subject to change without notice. Contact Dryvit Tremco and USG to ensure you have the most recent version.

Outsulite[®] Securock[®] ExoAir[®] 430 Panel System

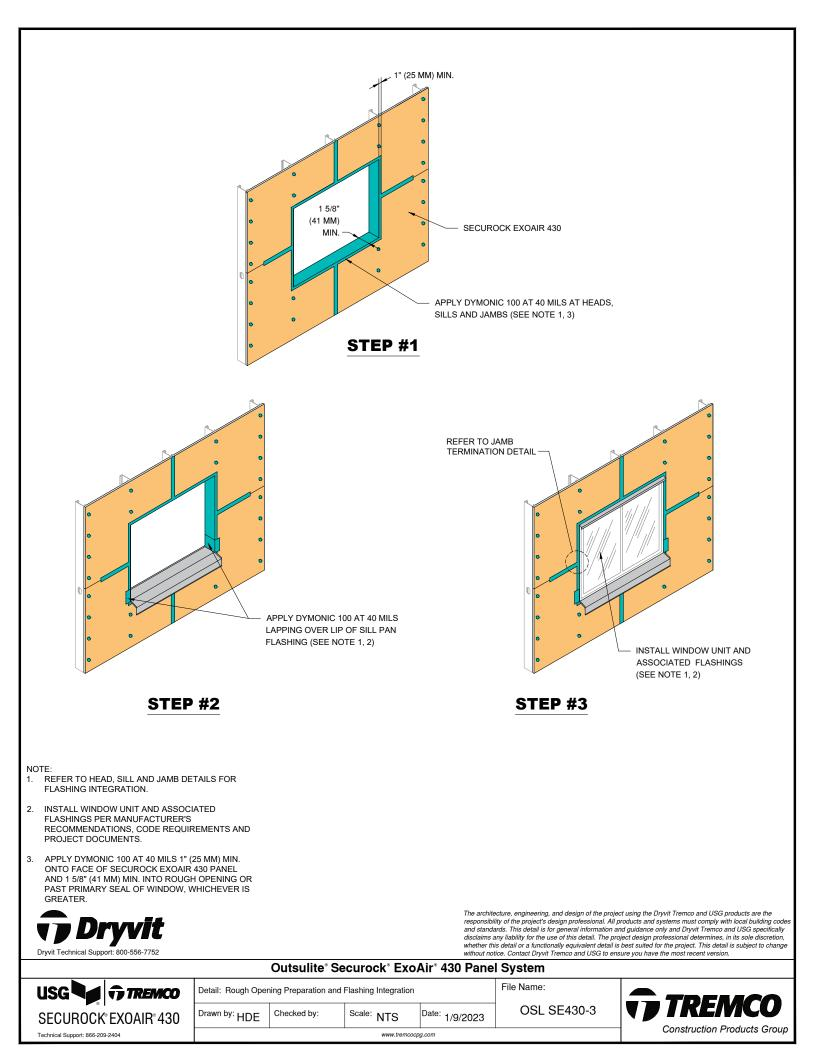


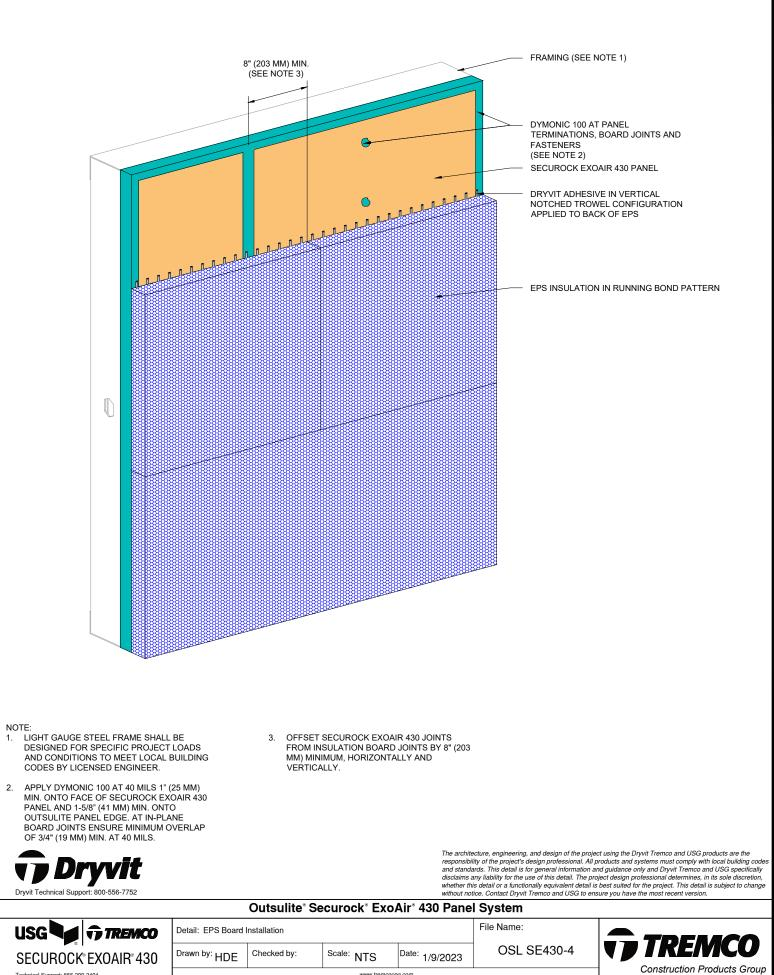




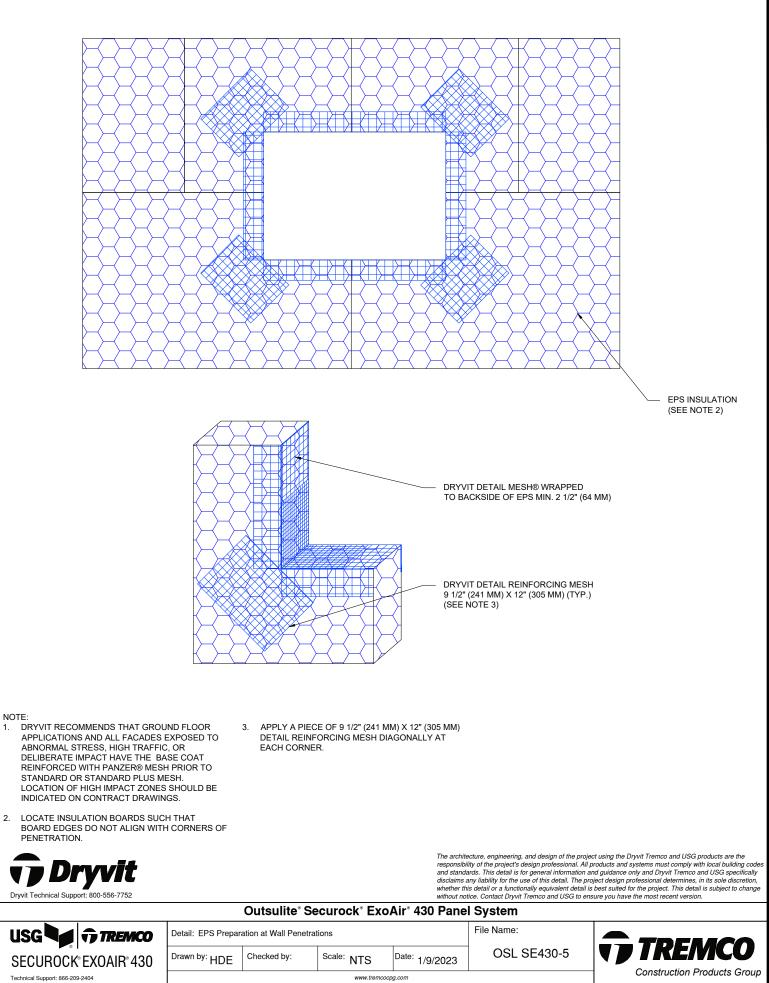


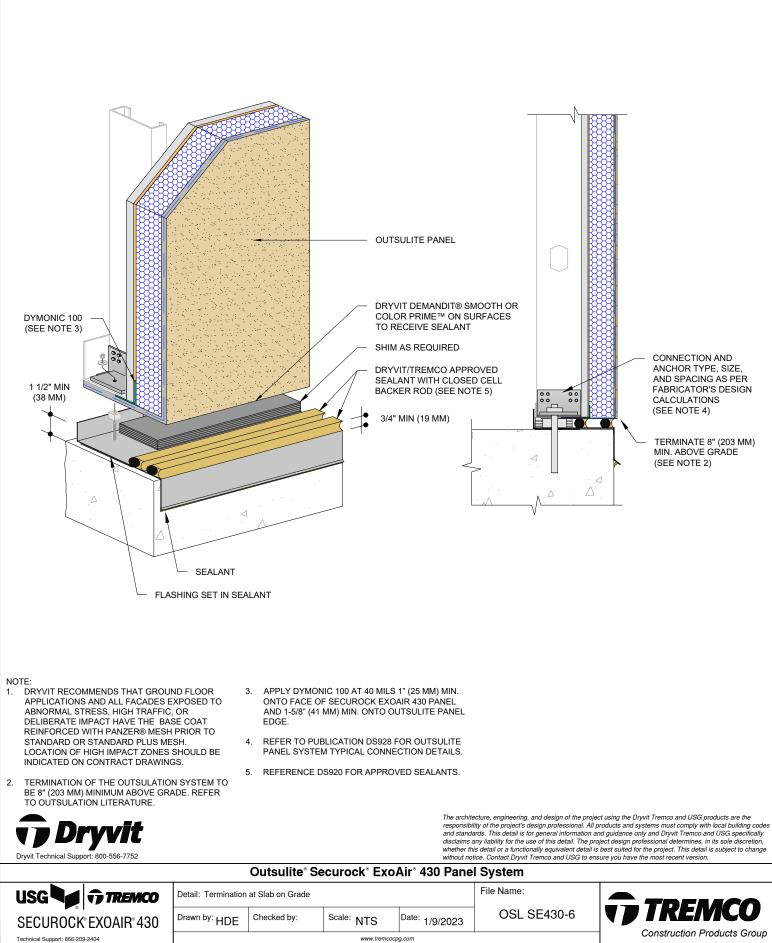
Technical Support: 866-209-2404

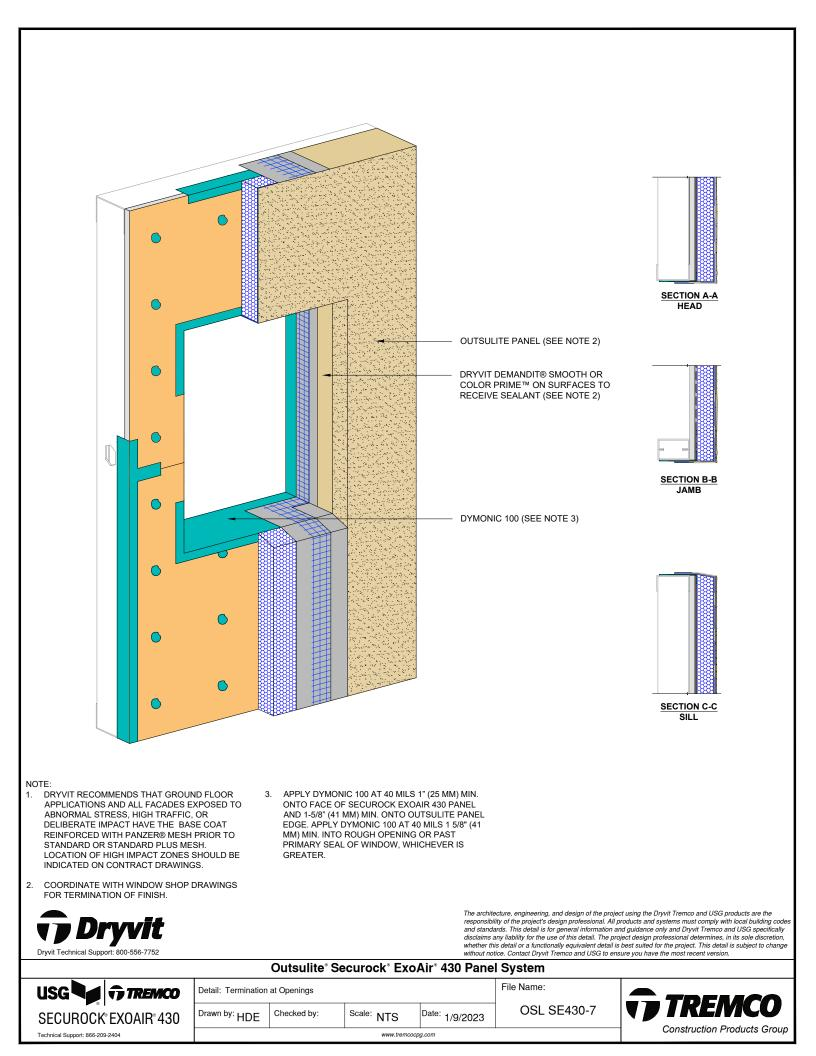


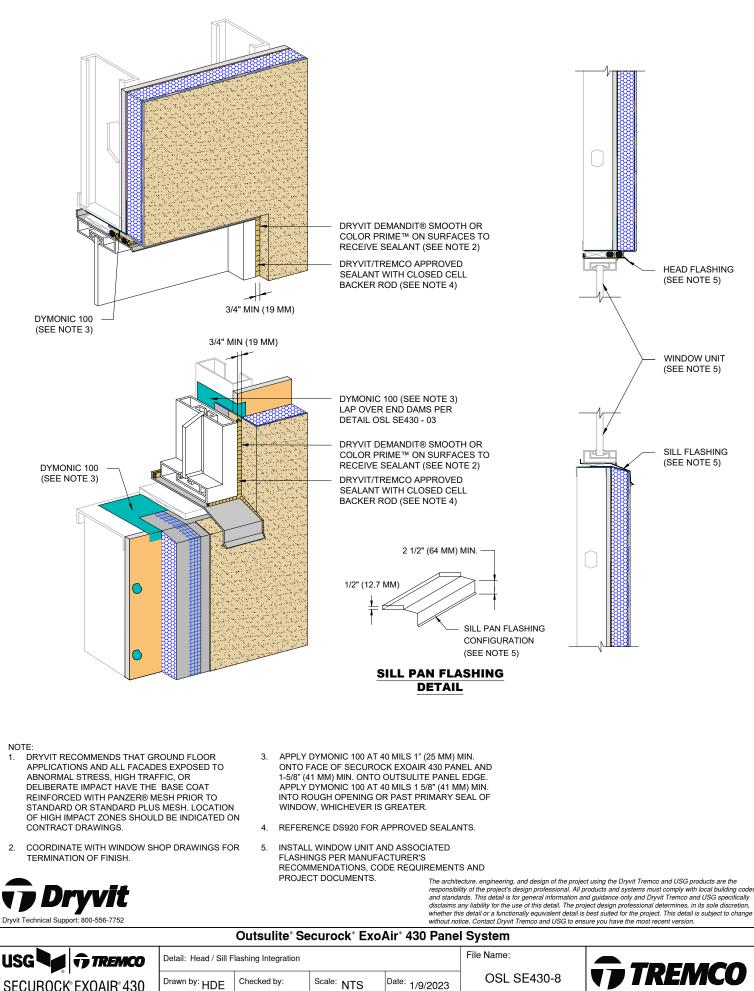


Technical Support: 866-209-2404









Scale: NTS

www.tremcocpg.com

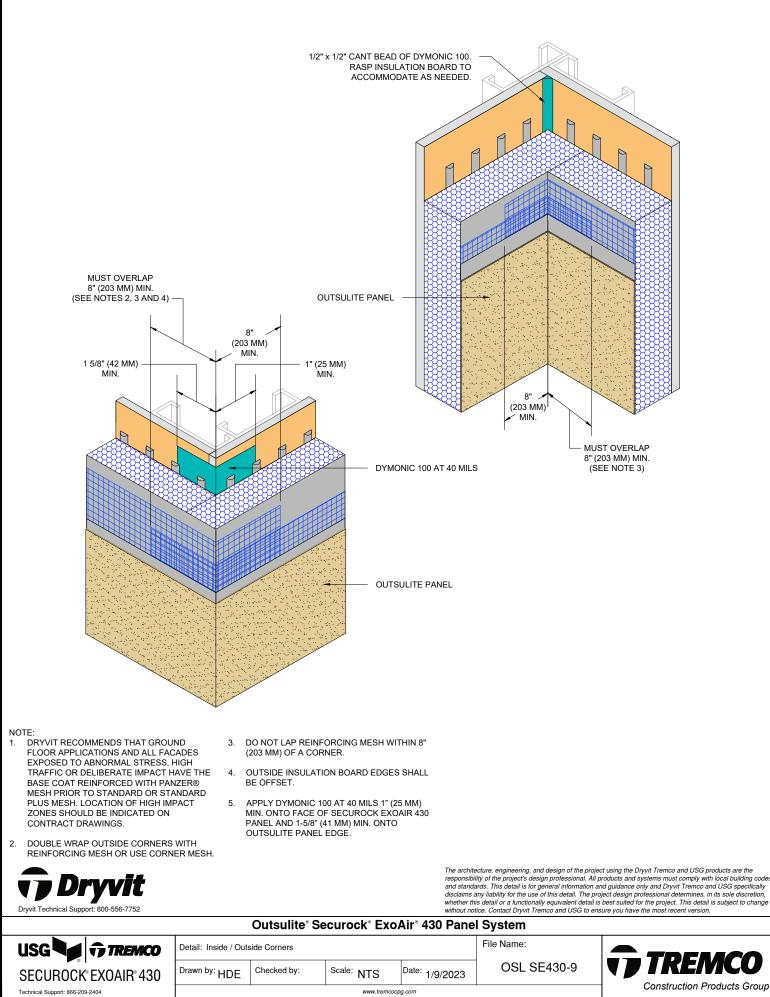
Checked by:

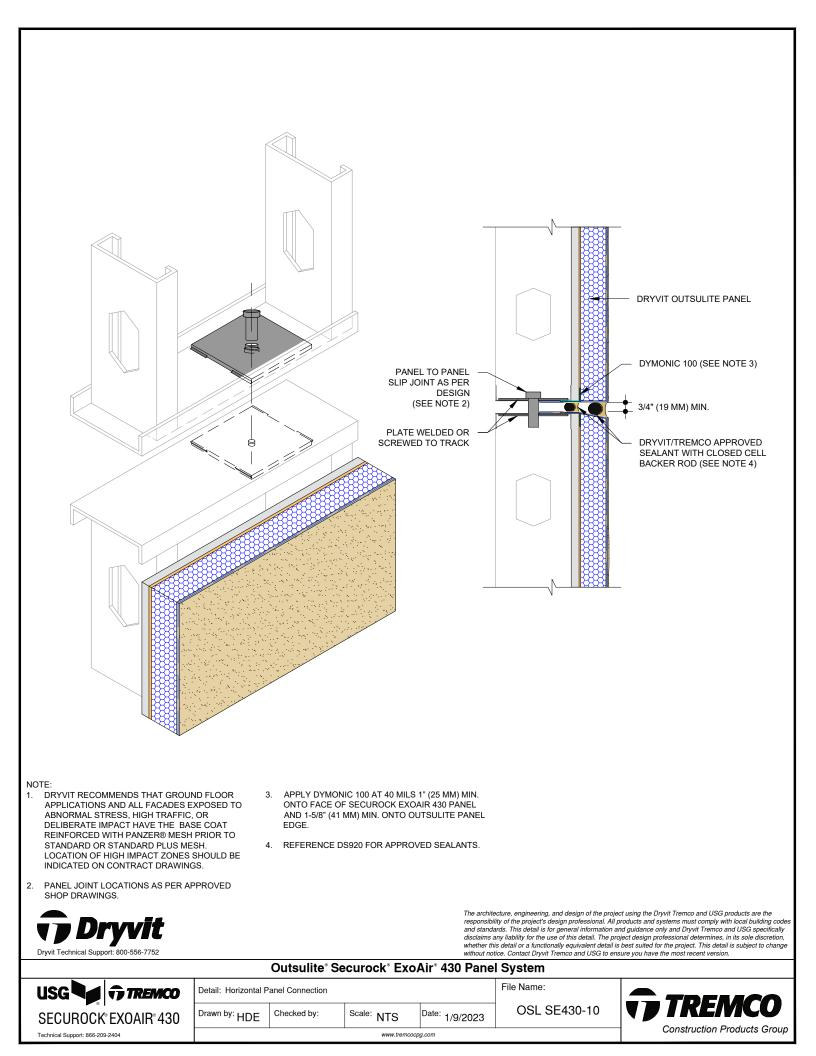
SECUROCK[®] EXOAIR[®] 430

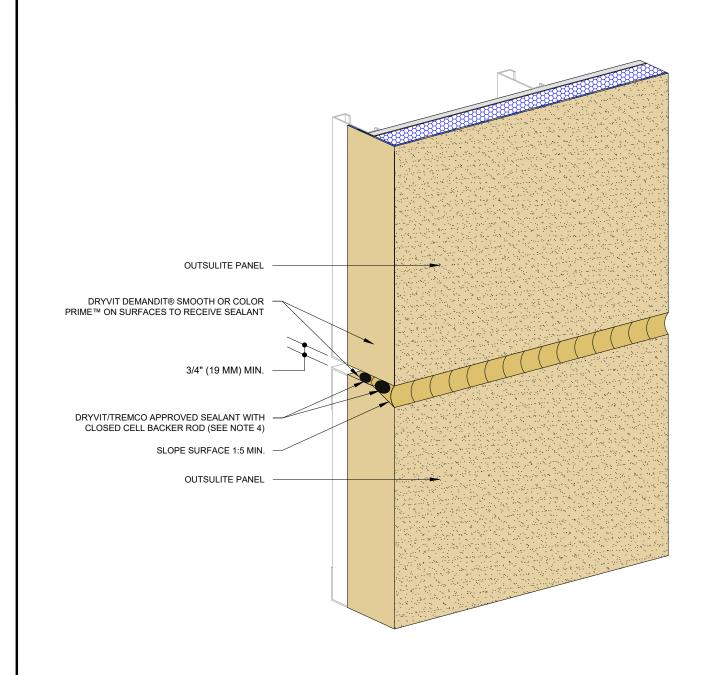
Technical Support: 866-209-2404

Date: 1/9/2023









NOTE:

- 1. DRYVIT RECOMMENDS THAT GROUND FLOOR APPLICATIONS AND ALL FACADES EXPOSED TO ABNORMAL STRESS, HIGH TRAFFIC, OR DELIBERATE IMPACT HAVE THE BASE COAT REINFORCED WITH PANZER® MESH PRIOR TO STANDARD OR STANDARD PLUS MESH. LOCATION OF HIGH IMPACT ZONES SHOULD BE INDICATED ON CONTRACT DRAWINGS.
- 2. PANEL JOINT LOCATIONS AS PER APPROVED SHOP DRAWINGS.



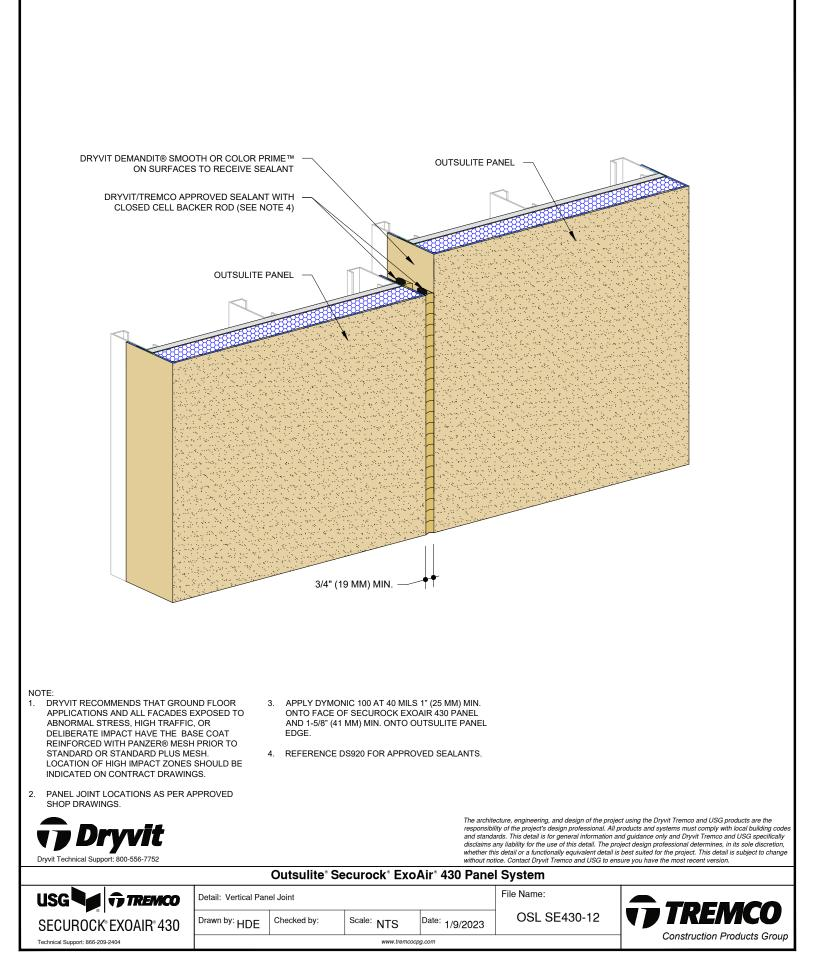
 APPLY DYMONIC 100 AT 40 MILS 1" (25 MM) MIN. ONTO FACE OF SECUROCK EXOAIR 430 PANEL AND 1-5/8" (41 MM) MIN. ONTO OUTSULITE PANEL EDGE.

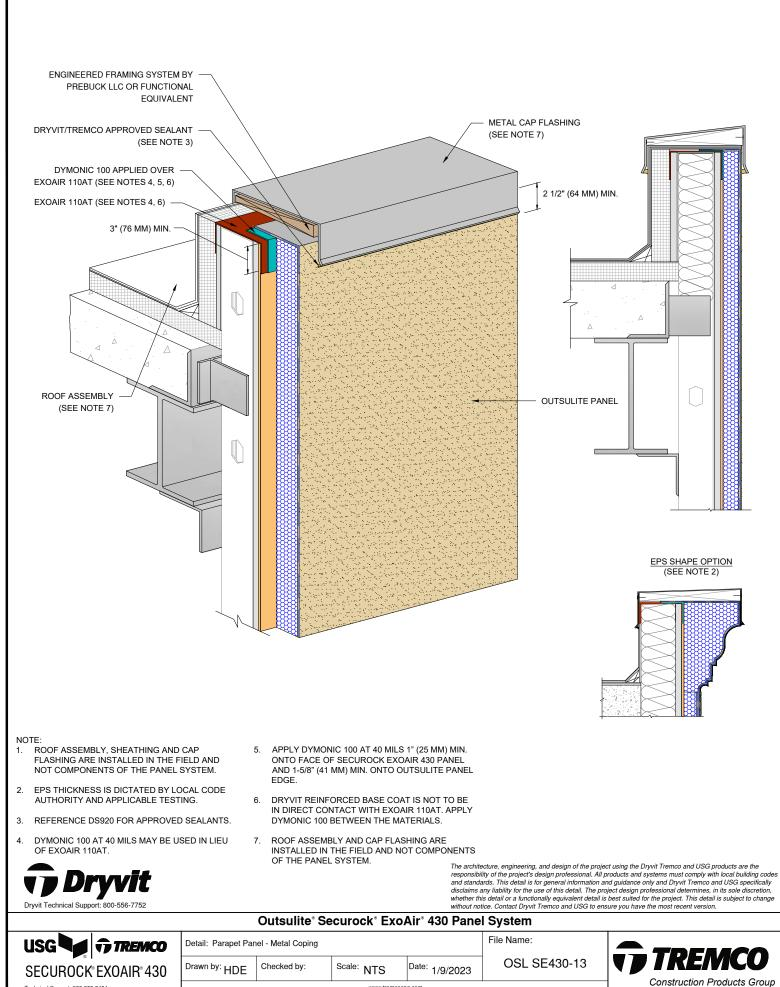
4. REFERENCE DS920 FOR APPROVED SEALANTS.



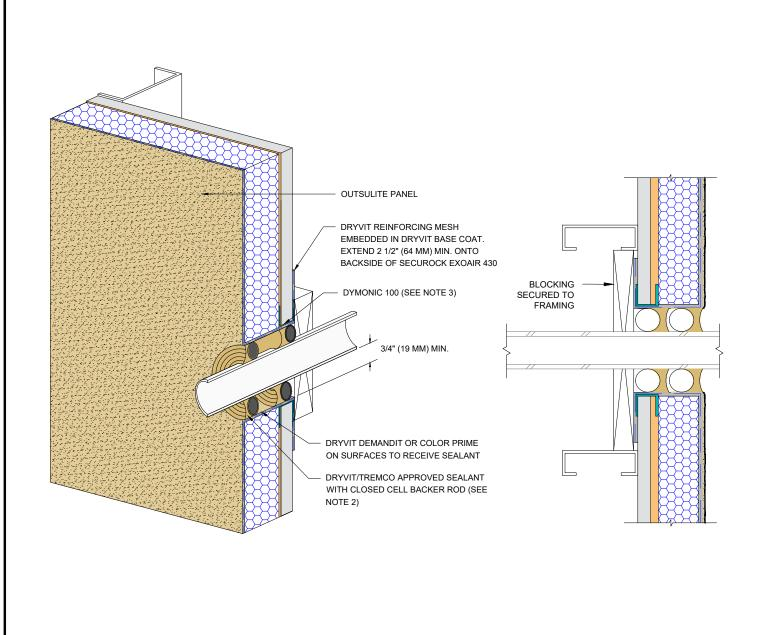
Outsulite® Securock® ExoAir® 430 Panel System

USG	Detail: Horizontal Panel Joint				File Name:	
SECUROCK EXOAIR 430	^{Drawn by:} HDE	Checked by:	^{Scale:} NTS	Date: 1/9/2023	OSL SE430-11	TREMCO
Technical Support: 866-209-2404	www.tremcocpg.com					Construction Products Group





Technical Support: 866-209-2404



NOTE:

1. DRYVIT RECOMMENDS THAT GROUND FLOOR APPLICATIONS AND ALL FACADES EXPOSED TO ABNORMAL STRESS, HIGH TRAFFIC, OR DELIBERATE IMPACT HAVE THE BASE COAT REINFORCED WITH PANZER® MESH PRIOR TO STANDARD OR STANDARD PLUS MESH. LOCATION OF HIGH IMPACT ZONES SHOULD BE INDICATED ON CONTRACT DRAWINGS.

2. REFERENCE DS920 FOR APPROVED SEALANTS.



The architecture, engineering, and design of the project using the Dryvit Tremco and USG products are the responsibility of the project's design professional. All products and systems must comply with local building codes and standards. This detail is for general information and guidance only and Dryvit Tremco and USG specifically disclaims any liability for the use of this detail. The project design professional determines, in its sole discretion, whether this detail or a functionally equivalent detail is best suited for the project. This detail is subject to change without notice. Contact Dryvit Tremco and USG to ensure you have the most recent version.

Outsulite* Securock* ExoAir* 430 Panel System

APPLY DYMONIC 100 AT 40 MILS 1" (25 MM) MIN.

ONTO FACE OF SECUROCK EXOAIR 430 PANEL AND 1-5/8" (41 MM) MIN. ONTO OUTSULITE PANEL

3.

EDGE.

					•	-
USG	Detail: Penetration	s			File Name:	
SECUROCK EXOAIR 430	Drawn by: HDE	Checked by:	^{Scale:} NTS	Date: 1/9/2023	OSL SE430-14	TREMCO
Technical Support: 866-209-2404			Construction Products Group			

