

## StucCoat 3-Coat with Securock ExoAir 430

Three-Coat Portland Cement Plaster Applied to Metal or Wood Framed Walls with
Securock ExoAir 430 Board as Manufactured by USG

**DS1033** 

StucCoat 3-Coat with Securock ExoAir 430 Installation Details		

# **Table of Contents**

### Detail

STUCCOAT 3-COAT WITH SECUROCK EXOAIR 430 SYSTEM CUTAWAY	SCTC-SE430-01
FLANGED WINDOW HEAD	SCTC-SE430-02
FLANGED WINDOW JAMB	SCTC-SE430-03
FLANGED WINDOW SILL	SCTC-SE430-04
STOREFRONT WINDOW SILL	SCTC-SE430-05
STOREFRONT WINDOW JAMB	SCTC-SE430-06
STOREFRONT WINDOW SILL	SCTC-SE430-07
SLOPED WINDOW SILL	SCTC-SE430-08
OUTSIDE CORNER	SCTC-SE430-09
INSIDE CORNER	SCTC-SE430-10
INSIDE CORNER CONTROL JOINT	SCTC-SE430-11
SOFFIT/FASCIA INTERSECTION	SCTC-SE430-12
EXPANSION JOINT INTERSECTION	SCTC-SF430-13
PIPE RAILING ATTACHMENT	SCTC-SE430-14
PENETRATION	SCTC-SE430-15
TERMINATION AT CONCRETE FOUNDATION	SCTC-SE430-16
TERMINATION AT ROOF/WALL INTERSECTION	SCTC-SE430-17
TERMINATION AT ROOF/WALL INTERSECTION	SCTC-SE430-18
- FLAT ROOF	
TERMINATION AT ROOF/WALL INTERSECTION	SCTC-SE430-19
-SHINGLED ROOF	
TERMINATION AT PARAPET/WALL INTERSECTION	SCTC-SE430-20
PARAPET FLASHING	SCTC-SE430-21
EPS CORNICE	SCTC-SE430-22
HORIZONTAL FLASHING AND EXPANSION JOINT	SCTC-SE430-23
HORIZONTAL EXPANSION JOINT	SCTC-SE430-24
TWO PIECE HORIZONTAL EXPANSION JOINT	SCTC-SE430-25
HORIZONTAL TERMINATION AT BRICK WALL	SCTC-SE430-26
HORIZONTAL TERMINATION AT LAP SIDING	SCTC-SE430-27

### NOTE

TREMCO CPG MAKES NO REPRESENTATION REGARDING CONFORMITY OF ITS SUGGESTIONS TO MODEL BUILDING CODES, ENGINEERING CRITERIA, SPECIFIC APPLICATIONS, OR PROJECT LOCATIONS. ALL COMPONENTS INDICATED IN ILLUSTRATIONS, AS WELL AS OTHERS THAT MAY BE REQUIRED FOR THE INTEGRITY OF THE SYSTEM SHALL BE DESIGNED, DETAILED, AND ENGINEERED BY REPRESENTATIVES OF THE ARCHITECT, OWNER, OR CONTRACTOR TO BE IN CONFORMANCE WITH MODEL CODES, ARCHITECTURAL, AND ENGINEERING REQUIREMENTS PERTAINING TO SPECIFIC BUILDING PROJECTS.

TREMCO CPG MAKES NO WARRANTY, EXPRESSED OR IMPLIED, AS TO THE ARCHITECTURAL DESIGN, ENGINEERING, OR WORKMANSHIP OF PROJECTS UTILIZING TREMCO CPG SYSTEMS OR PRODUCTS.

THE LIABILITIES OF TREMCO CPG SHALL BE AS STATED IN THE STANDARD WARRANTY. CONTACT TREMCO CPG FOR A FULL AND COMPLETE COPY OF THE WARRANTY.

This detail is for general informational purposes, only. The project design professional determines, in its sole discretion, whether this detail or a functionally equivalent detail is best suited for the project with respect to any architecture, engineering, and design requirements, including any local building code requirements. If this document is not reviewed and the product is not approved for use by a licensed design professional, the customer agrees that the detail may contain substantive flaws requiring correction, and hereby releases Tremoc CPG Inc. and USG from any and all liability related to the design antisallation of the product. This detail is subject to change without notice. Contact Tremco and USG to ensure you have the most recent version.

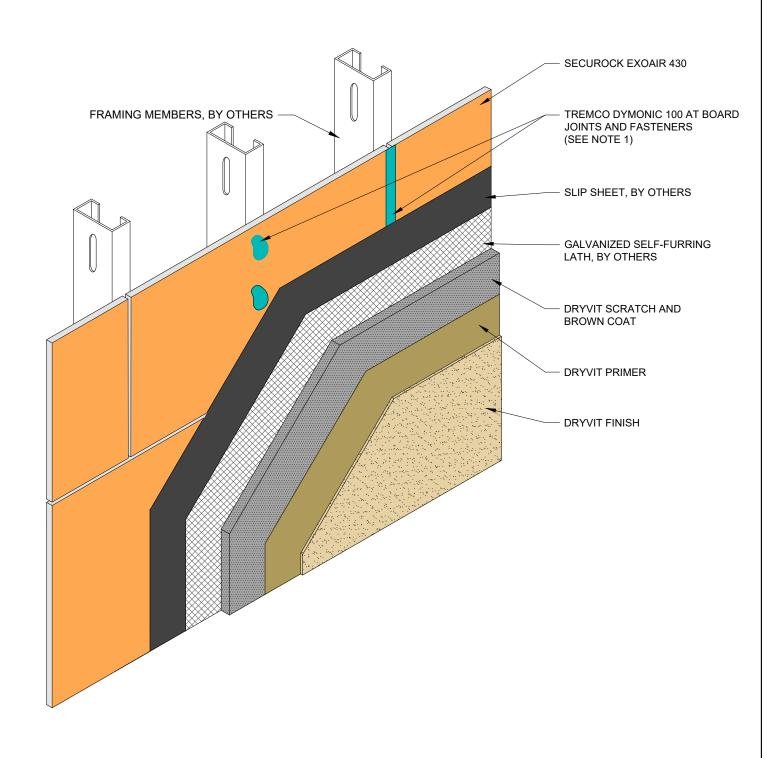
File Name:

TOC



Detail: Table of Contents			
Drawn by: KAB Checked by: AL Scale: NTS		Scale: NTS	
Revision #: 00	Revised by: -	Date: 1/17/2025	
www.tremcocpg.com			





### NOTES:

1. APPLY DYMONIC 100 ENSURING MINIMUM OVERLAP OF  $\frac{3}{4}$ " (19 MM) ONTO EACH PANEL AT 40 MILS.

This detail is for general informational purposes, only. The project design professional determines, in its sole discretion, whether this detail or a functionally equivalent detail is best suited for the project with respect to any architecture, engineering, and design requirements, including any local building code requirements. If this document is not reviewed and the product is not approved for use by a licensed design professional, the customer agrees that the detail may contain substantive flaws requiring correction, and hereby releases Tremco CPG Inc. and USG from any and all liability related to the design and installation of the product. This detail is subject to change without notice. Contact Tremco and USG to ensure you have the most recent version.

### StucCoat 3-Coat with Securock ExoAir 430



Detail: StucCoat 3-Coat with Securock ExoAir 430 System Cutaway

Drawn by: KAB

Checked by: AL

Scale: NTS

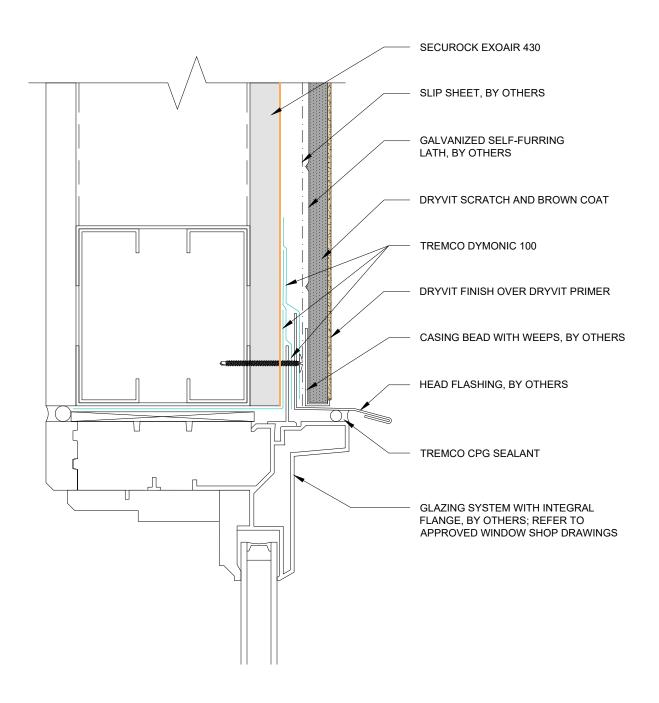
Revision #: 00

Revised by: 
Date: 1/17/2025

SCTC-SE430-01

File Name:

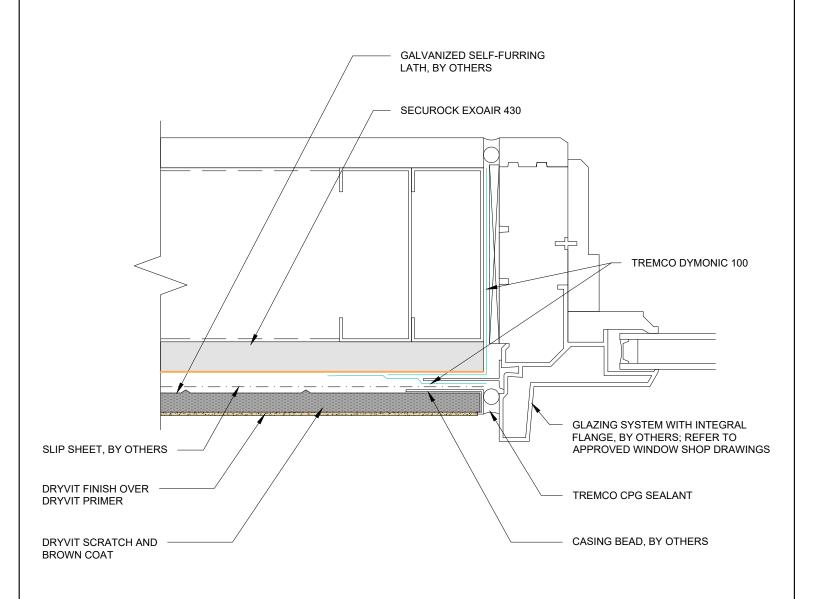






Detail: Flanged Window Head			File Name:
Drawn by: KAB	Checked by: AL	Scale: 6" = 1'-0"	SCTC-SE430-02
Revision #: 00	Revised by: -	Date: 1/17/2025	0010 02 100 02
www.tremcocpg.com			

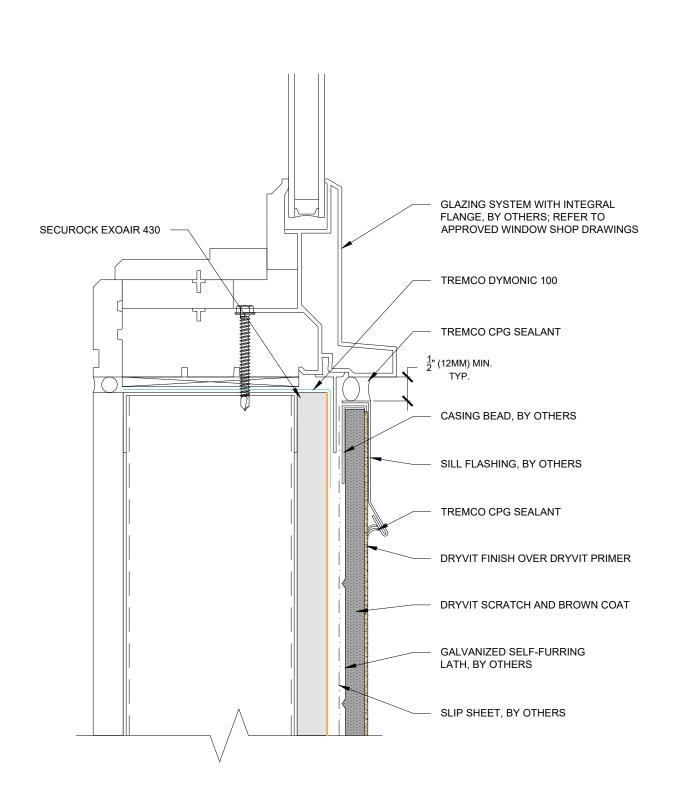






Detail: Flanged Wind	File Name:		
Detail: Flanged Willo	File Name.		
Drawn by: KAB	Checked by: AL	Scale: 6" = 1'-0"	SCTC-S
Revision #: 00	Revised by: -	Date: 1/17/2025	0010
www.tremcocpg.com			

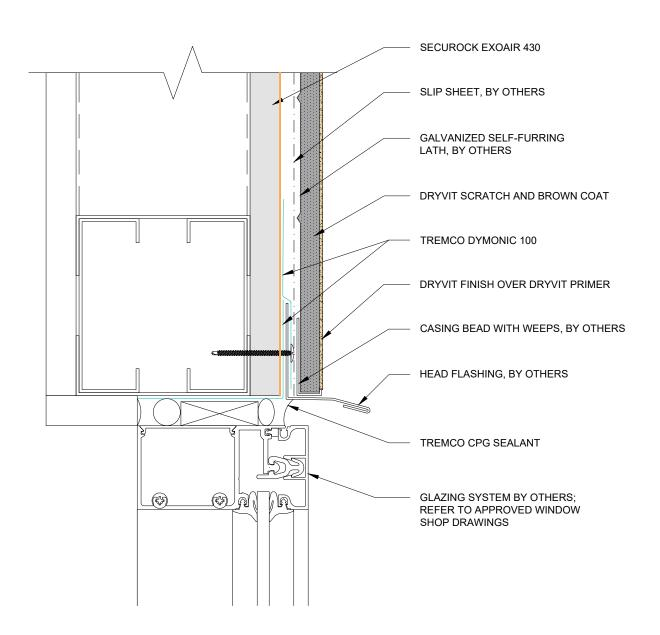






Detail: Flanged Window Sill		File Name:		
Drawn by: KAB	Checked by: AL	Scale: 6" = 1'-0"	SCTC-SE430-04	1
Revision #: 00 Revised by: - Date: 1/17/2025		0010 02400 04		
www.tremcocpg.com				

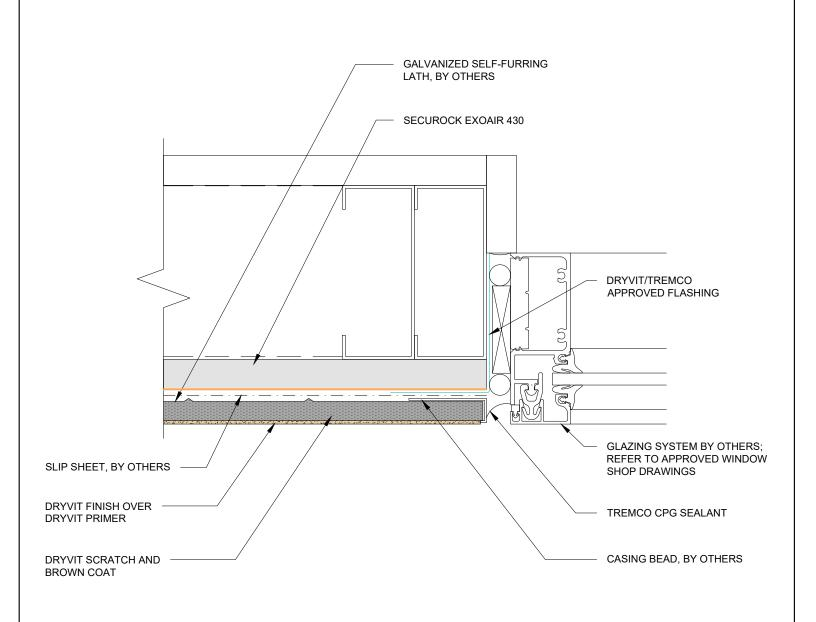






Detail: Storefront Window Sill			File Name:
Drawn by: KAB	Checked by: AL	Scale: 6" = 1'-0"	SCTC-SE43
Revision #: 00	Revised by: -	Date: 1/17/2025	
www.tremcocpg.com			





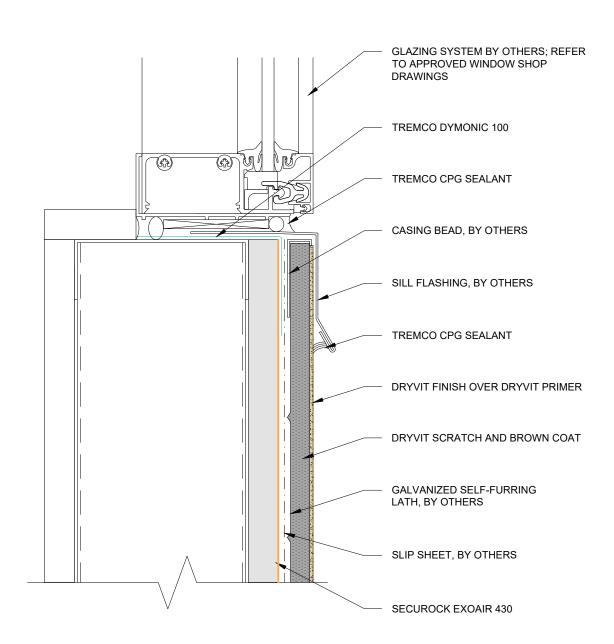
### StucCoat 3-Coat with Securock ExoAir 430



Detail: Storefront Window Jamb			File Na
Drawn by: KAB Checked by: AL Scale: 6" = 1'-0"			SCI
Revision #: 00	Revised by: -	Date: 1/17/2025	001
www.tremcocpa.com			

SCTC-SE430-06

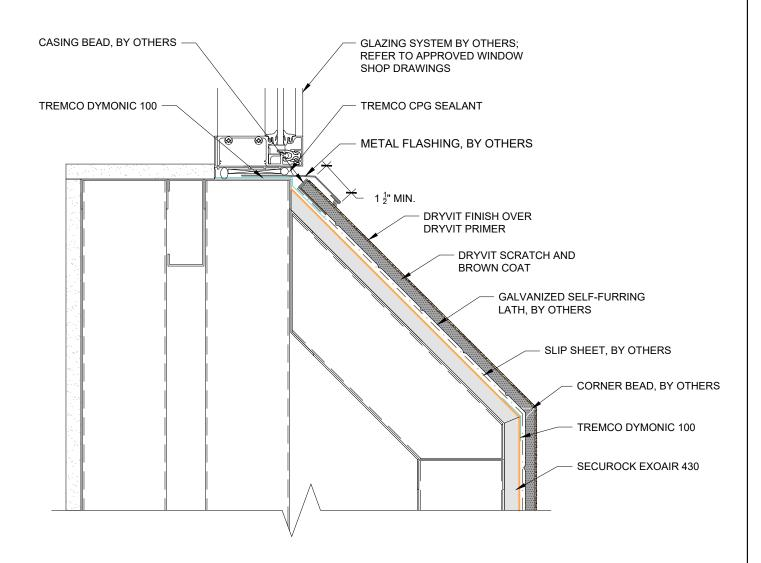






Detail: Storefront Window Sill			File Name:	
Drawn by: KAB	Checked by: AL	Scale: 6" = 1'-0"	SCTC-SE430	
Revision #: 00	Revised by: -	Date: 1/17/2025	0010 02100	
www.tremcocpg.com				

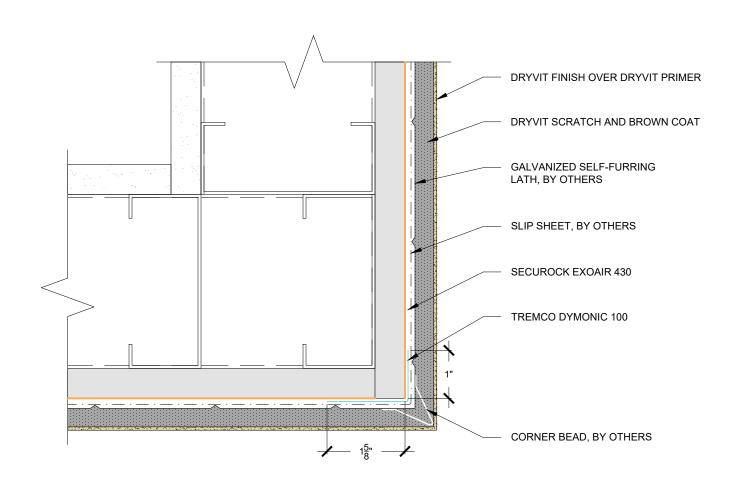






Detail: Sloped Window Sill			F
Drawn by: KAB	Checked by: AL	Scale: 3" = 1'-0"	٩
Revision #: 00	Revised by: -	Date: 1/17/2025	
www.tremcocna.com		_	

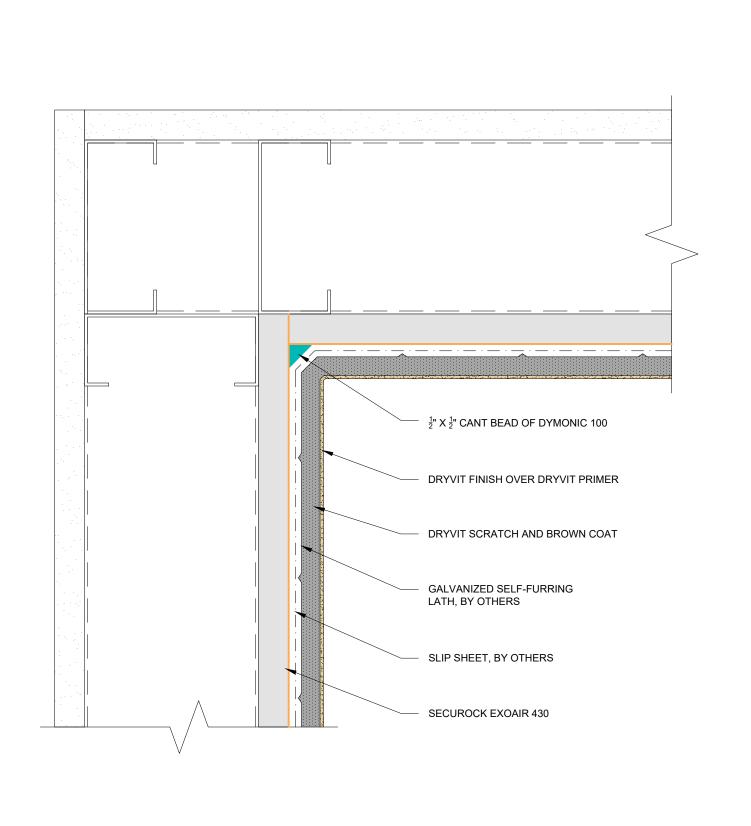






Detail: Outside Corner			File I
Drawn by: KAB	Checked by: AL	Scale: 6" = 1'-0"	SC
Revision #: 00	Revised by: -	Date: 1/17/2025	
www.tremcocoa.com			



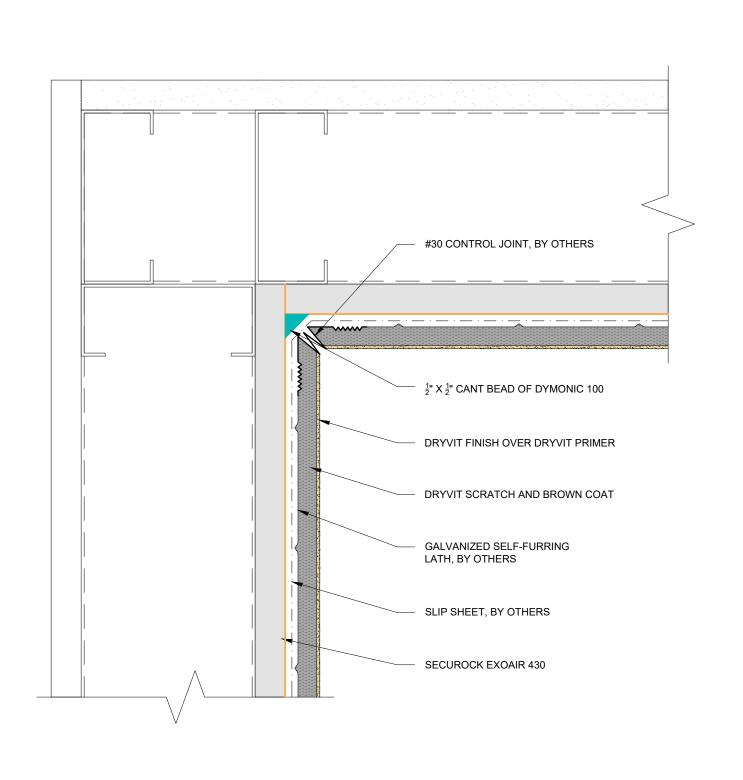




www.tremcocpq.com				
ı	Revision #: 00	Revised by: -	Date: 1/17/2025	'
	Drawn by: KAB	Checked by: AL	Scale: 6" = 1'-0"	•
	Detail: Inside Corner			







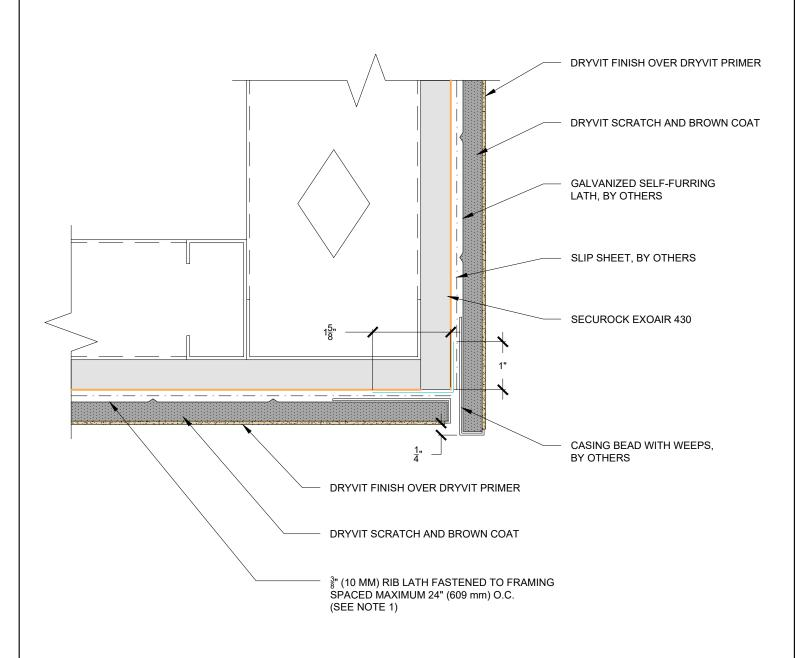
### StucCoat 3-Coat with Securock ExoAir 430



Detail: Inside Corner Control Joint			File Name:
Drawn by: KAB	Checked by: AL	Scale: 6" = 1'-0"	SCTC-
Revision #: 00	Revised by: -	Date: 1/17/2025	0010
www.tremcocpa.com			

SCTC-SE430-11





### NOTES:

1. FRAMING JOIST SPACED AT 24" (609 MM) REQUIRES  $^{3*}_8$  (10 MM) RIB LATH PERPENDICULAR TO JOISTS.

This detail is for general informational purposes, only. The project design professional determines, in its sole discretion, whether this detail or a functionally equivalent detail is best suited for the project with respect to any architecture, engineering, and design requirements, including any local building code requirements. If this document is not reviewed and the product is not approved for use by a licensed design professional, the customer agrees that the detail may contain substantive flaws requiring correction, and hereby releases Tremco CPG Inc. and USG from any and all liability related to the design and installation of the product. This detail is subject to change without notice. Contact Tremco and USG to ensure you have the most recent version.

### StucCoat 3-Coat with Securock ExoAir 430

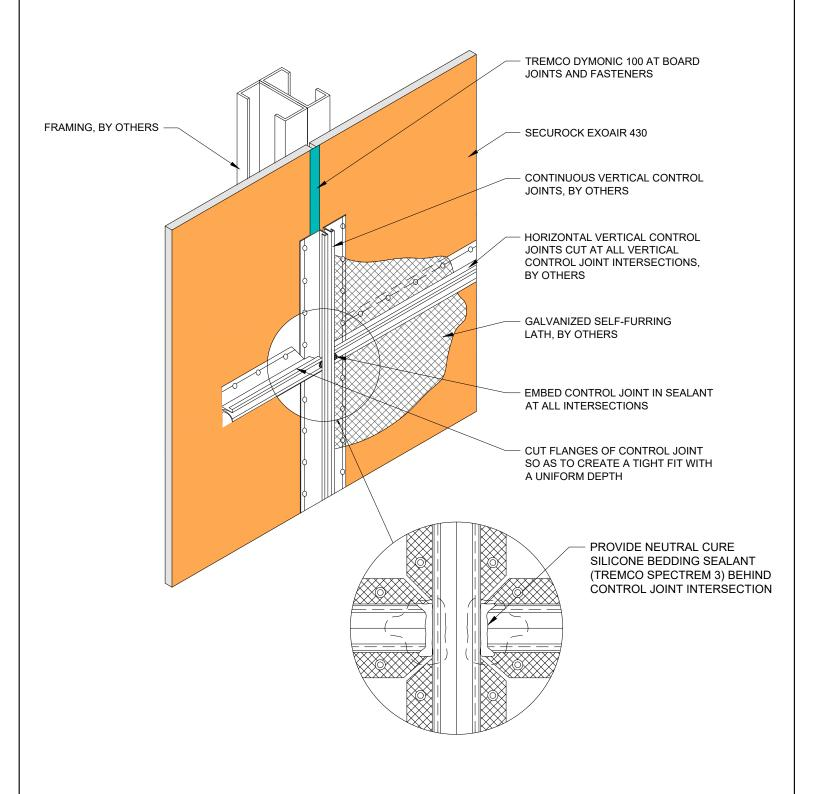


Detail: Soffit/Fascia Intersection			
Drawn by: KAB Checked by: AL Scale: 6" = 1'-0"			
Revision #: 00 Revised by: - Date: 1/17/2025		Date: 1/17/2025	
www.tremcocna.com			

SCTC-SE430-12

TREMCO

Construction Products Group



- LATH TO LAP OVER CONTROL JOINT FLANGES.
   FRAMING BACKING IS REQUIRED AT ALL CONTROL JOINTS.

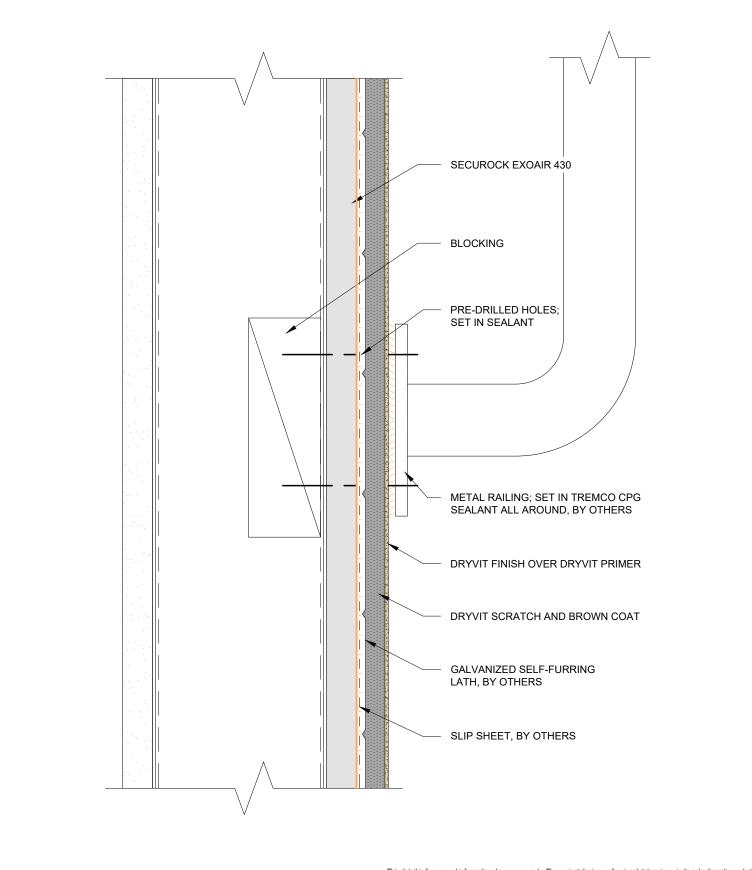
### StucCoat 3-Coat with Securock ExoAir 430



Detail: Expansion Joint Intersection			File I
Drawn by: KAB	Checked by: AL	Scale: 3" = 1'-0"	SC
Revision #: 00	Revised by: -	Date: 1/17/2025	
www.tremcocng.com			

CTC-SE430-13 【】

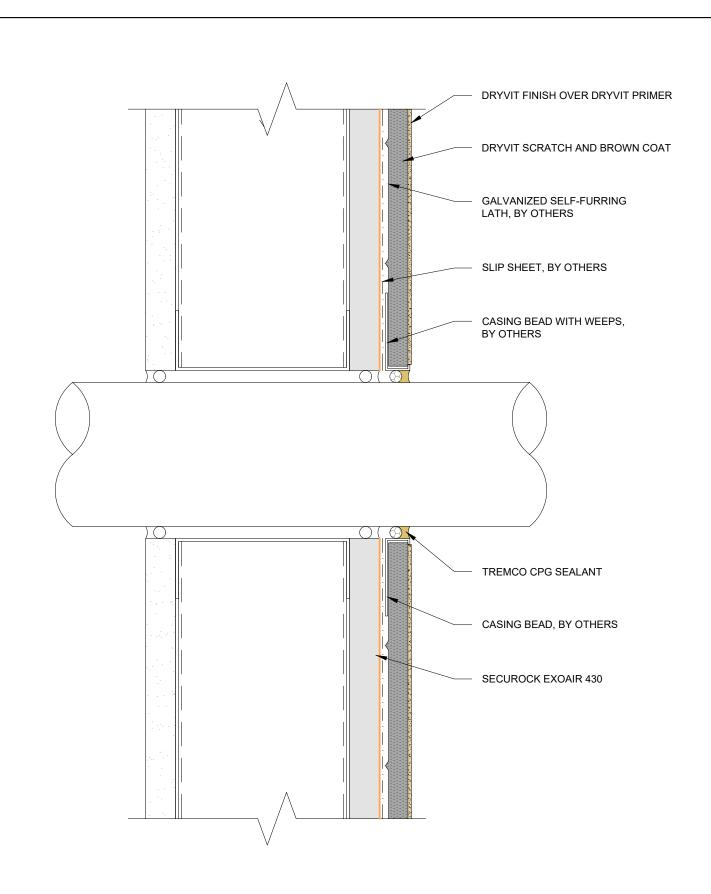






	Detail: Pipe Railing Attachment			Fil
	Drawn by: KAB Checked by: AL		Scale: 6" = 1'-0"	S
	Revision #: 00	Revised by: -	Date: 1/17/2025	
ı	www.tremcocpg.com			

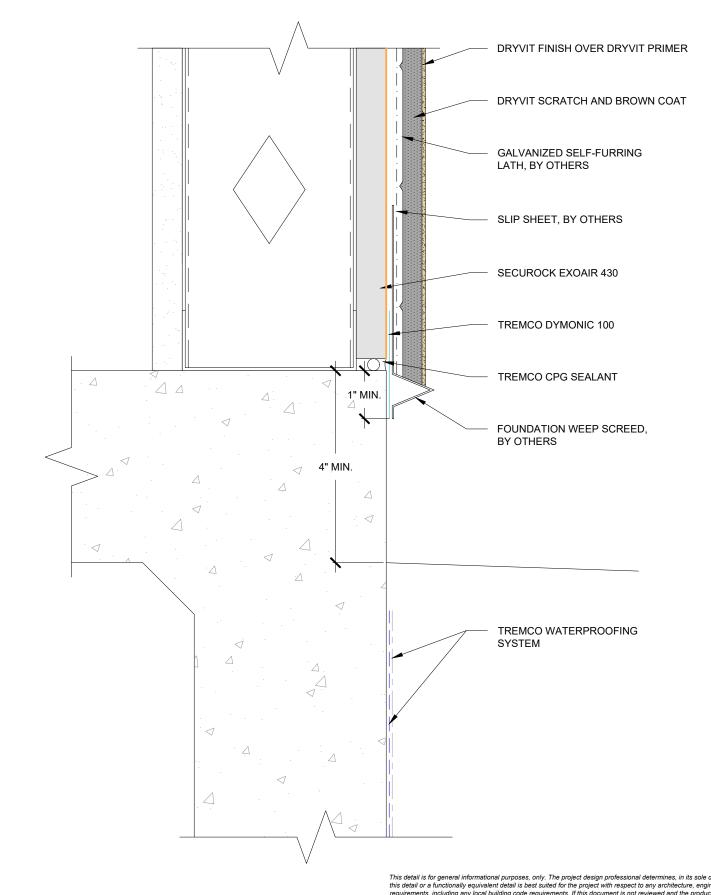






Detail: Penetration			F
Drawn by: KAB	Checked by: AL	Scale: 6" = 1'-0"	2
Revision #: 00	Revised by: -	Date: 1/17/2025	
www.tremcocpg.com			





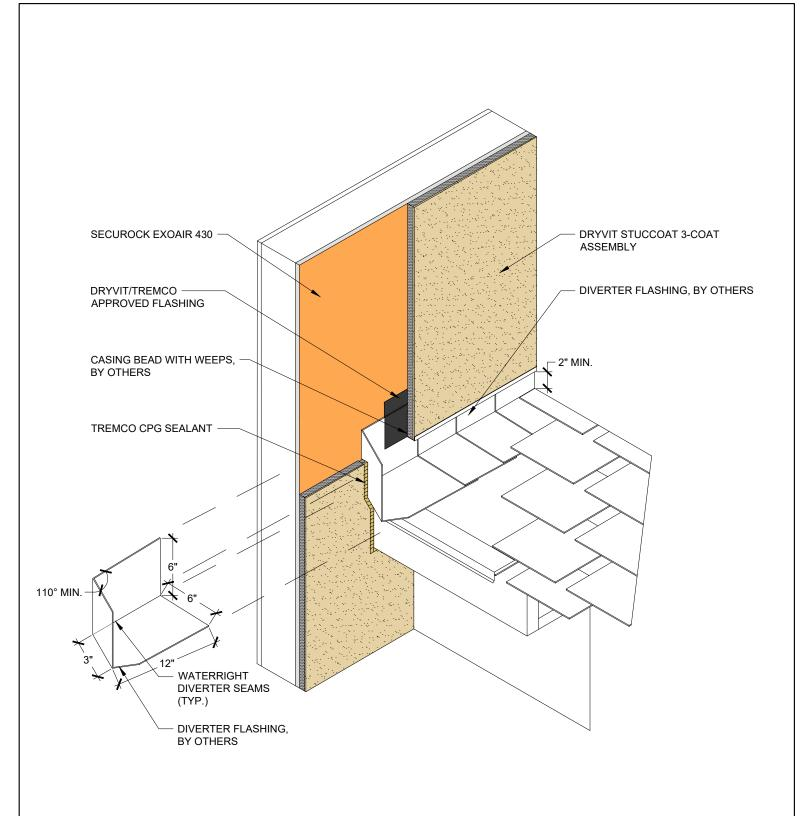
### StucCoat 3-Coat with Securock ExoAir 430



	Detail: Termination at Concrete Foundation			File Name:
	Drawn by: KAB Checked by: AL Scale: 6" = 1'-0"		Scale: 6" = 1'-0"	SCTC-
	Revision #: 00	Revised by: -	Date: 1/17/2025	
www.tremcocpg.com				

SCTC-SE430-16 ◀7

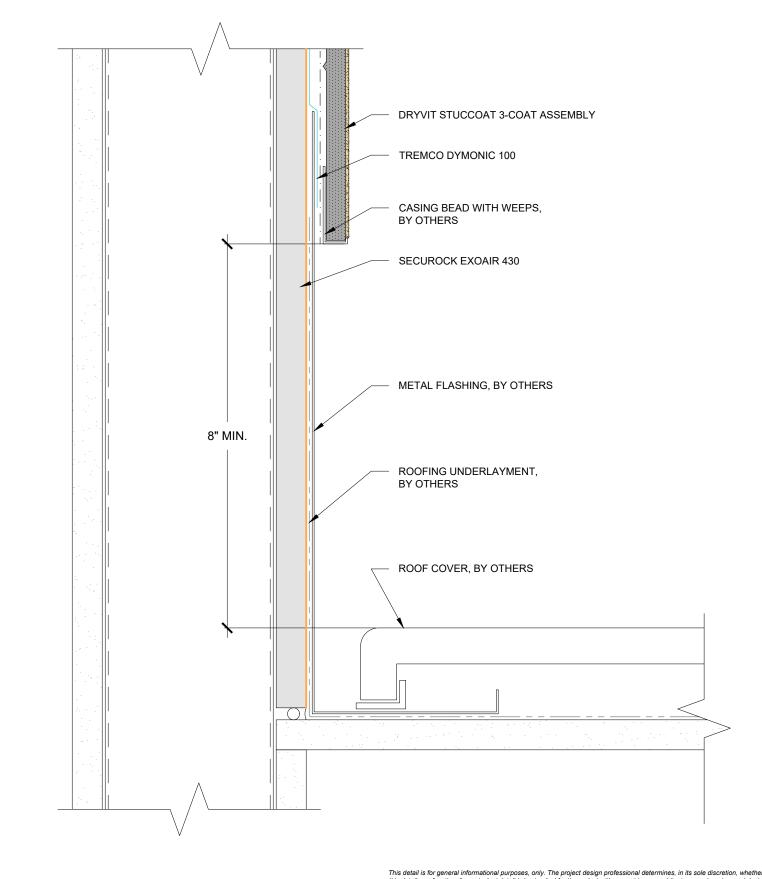






Detail: Termination at Roof/Wall Intersection			File Name:
Drawn by: KAB Checked by: AL Scale: NTS		SCTC-SE430-17	
Revision #: 00 Revised by: - Date: 1/17/2025			0010 02100 17
www.tremcocpg.com			





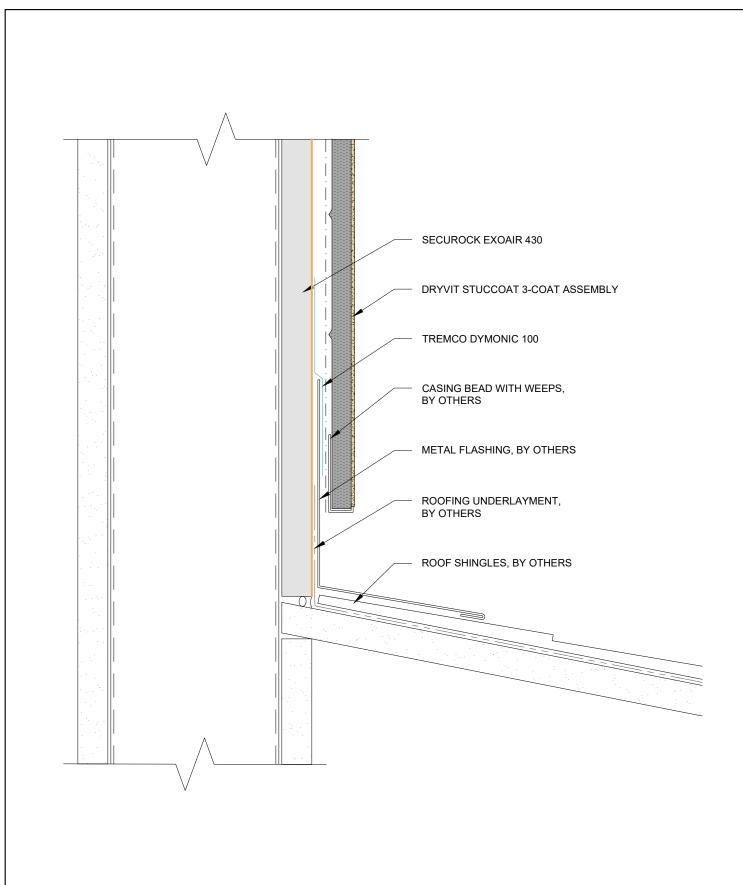
### StucCoat 3-Coat with Securock ExoAir 430



	Detail: Termination a	Detail: Termination at Roof/Wall Intersection - Flat Roof		
	Drawn by: KAB Checked by: AL Scale: 6" = 1'-0"		SCTC-	
	Revision #: 00	Revised by: -	Date: 1/17/2025	0010
www.tremcocpg.com				

SCTC-SE430-18



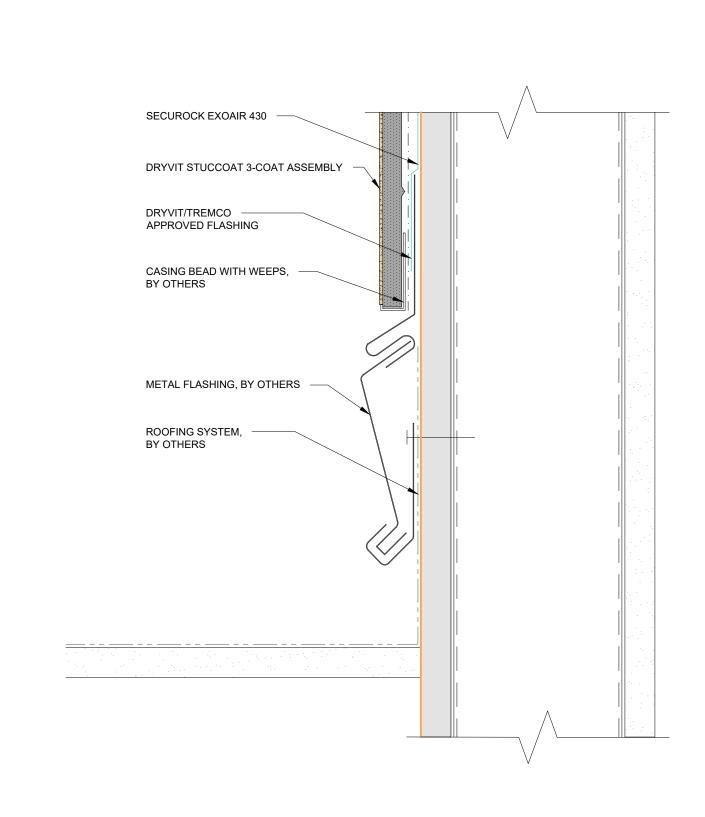




Detail: Termination at Roof/Wall Intersection - Shingled Roof			
Drawn by: KAB	Checked by: AL	Scale: 6" = 1'-0"	
Revision #: 00	Revised by: - Date: 1/17/2025		
www.tremcocpg.com			







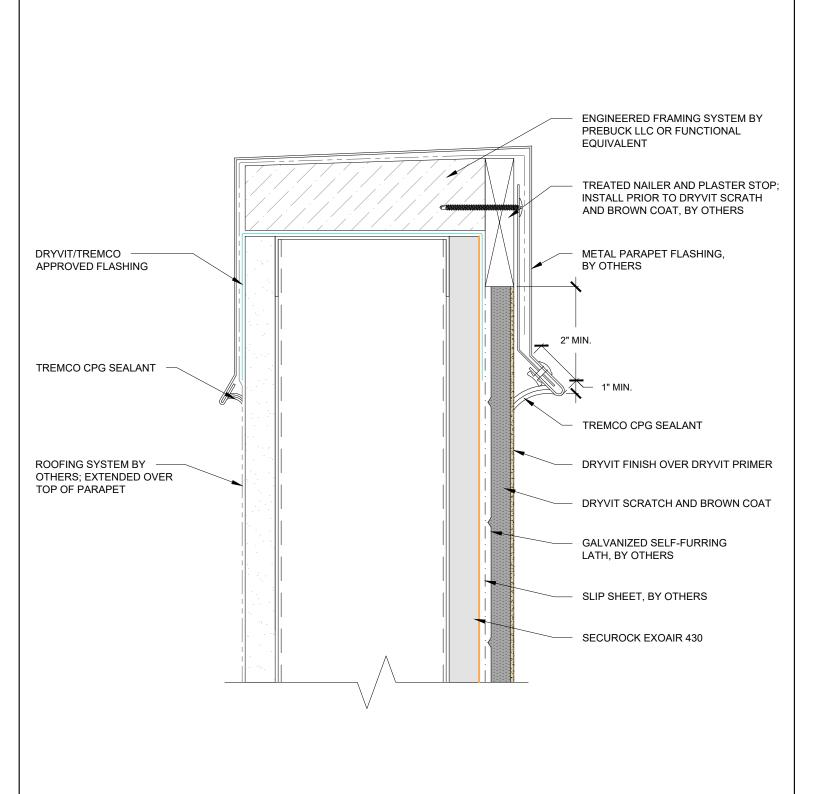
### StucCoat 3-Coat with Securock ExoAir 430



Detail: Termination a	Detail: Termination at Parapet/Wall Intersection				
Drawn by: KAB Checked by: AL Scale: 6" = 1'-0"			SCTC-S		
Revision #: 00	Revised by: -	Date: 1/17/2025			
www.tremcocpg.com			•		

SCTC-SE430-20 ▼]

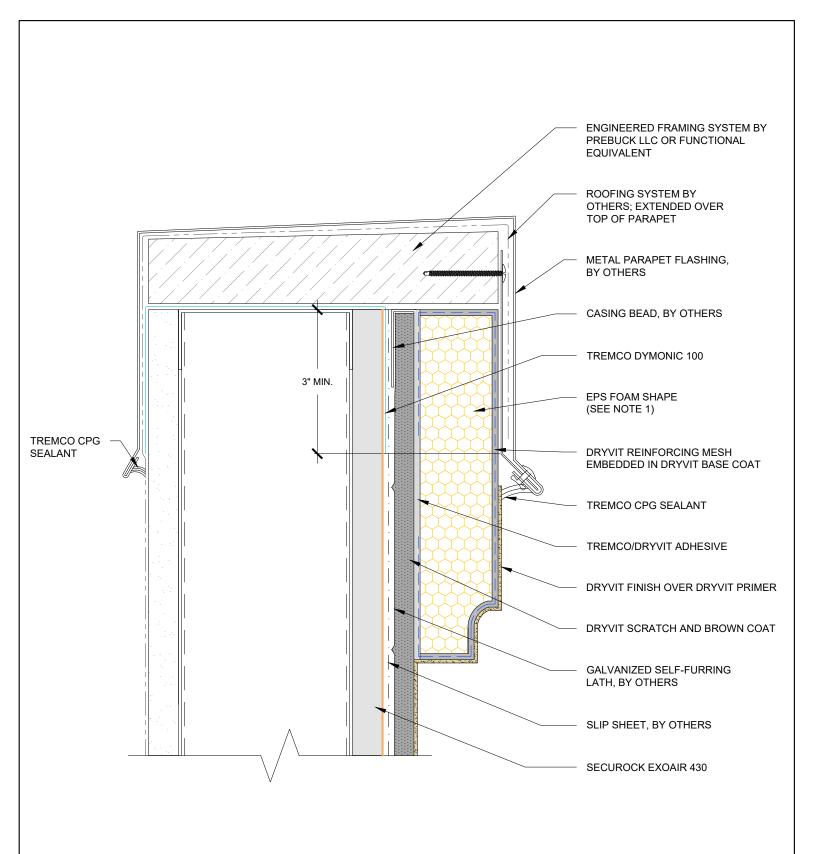






Detail: Parapet Flash	File Name:			
Drawn by: KAB Checked by: 6" = 1'-0" Scale: NTS		SCTC-SE430-		
Revision #: 00	0010 02100			
www.tremcocpg.com				





NOTES:

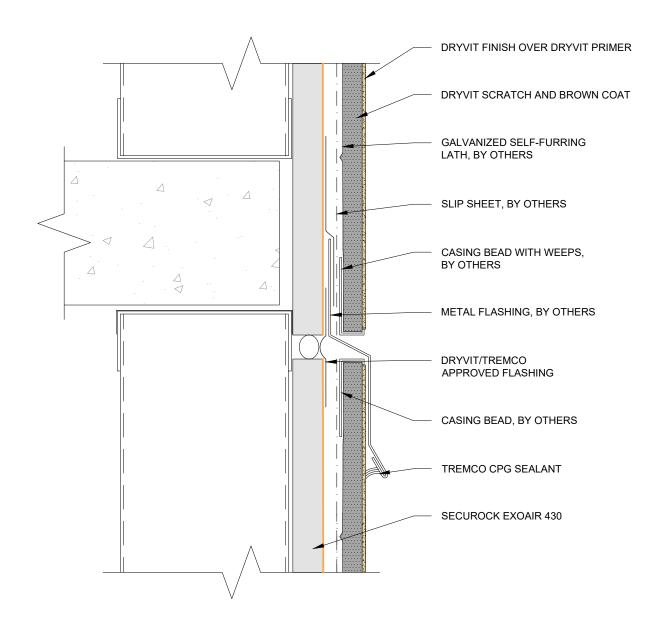
1. REFERENCE DS854 FOR APPLICATION OF FOAM SHAPES.

This detail is for general informational purposes, only. The project design professional determines, in its sole discretion, whether this detail or a functionally equivalent detail is best suited for the project with respect to any architecture, engineering, and design requirements, including any local building code requirements. If this document is not reviewed and the product is not approved for use by a licensed design professional, the customer agrees that the detail may contain substantive flaws requiring correction, and hereby releases Tremco CPG Inc. and USG from any and all liability related to the design and installation of the product. This detail is subject to change without notice. Contact Tremco and USG to ensure you have the most recent version.



Stuccoat 5-coat with Securock Expan 430						
Detail: EPS Cornice			File Name:	ſ.,		
Drawn by: KAB	Checked by: 6" = 1'-0"	Scale: NTS	SCTC-SE430-22	1		
Revision #: 00	Revised by: -	Date: 1/17/2025	0010 02 100 22	'		
www.tremcocpa.com						

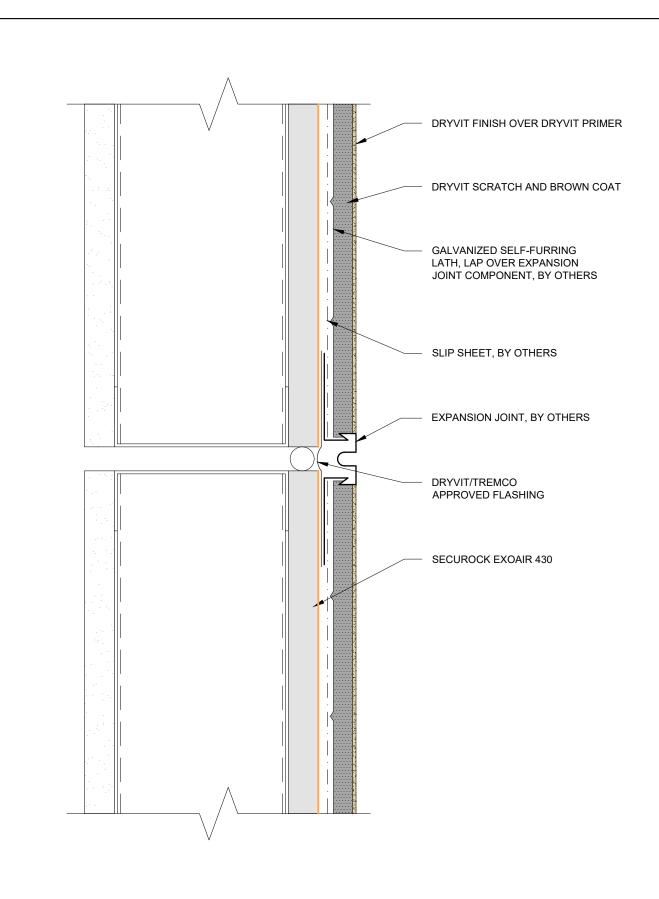






Detail: Horizontal Flashing and Expansion Joint			File Name:	
Drawn by: KAB	Checked by: 6" = 1'-0"	Scale: NTS	SCTC-SE430-23	
Revision #: 00	Revised by: -	Date: 1/17/2025	0010 02100 20	
www.tremcocpg.com				

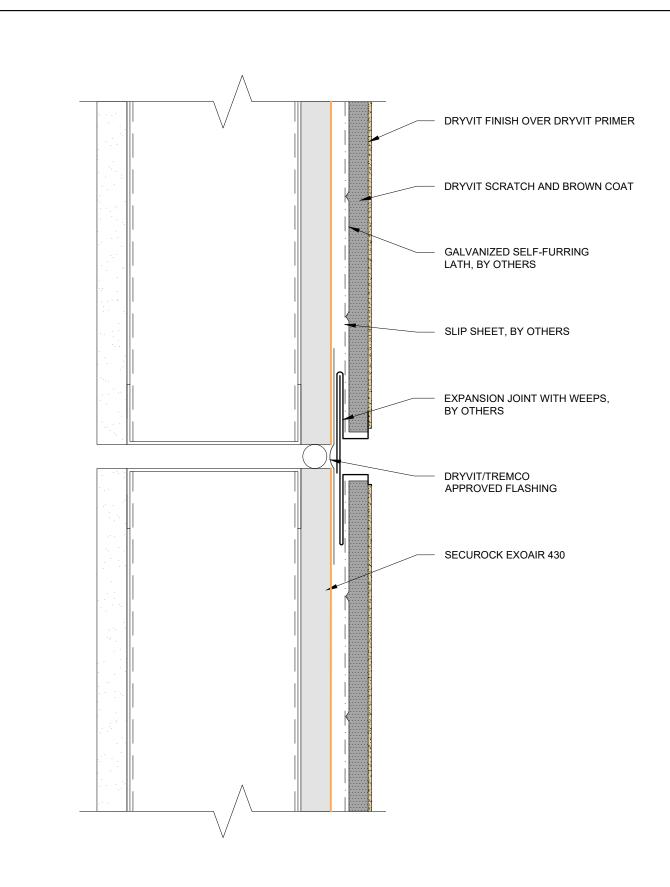






Detail: Horizontal Expansion Joint			File Name:
Drawn by: KAB	Checked by: 6" = 1'-0"	Scale: NTS	SCTC-SE430-24
Revision #: 00	Revised by: -	Date: 1/17/2025	0010 02100 21
www.tremcocpg.com			

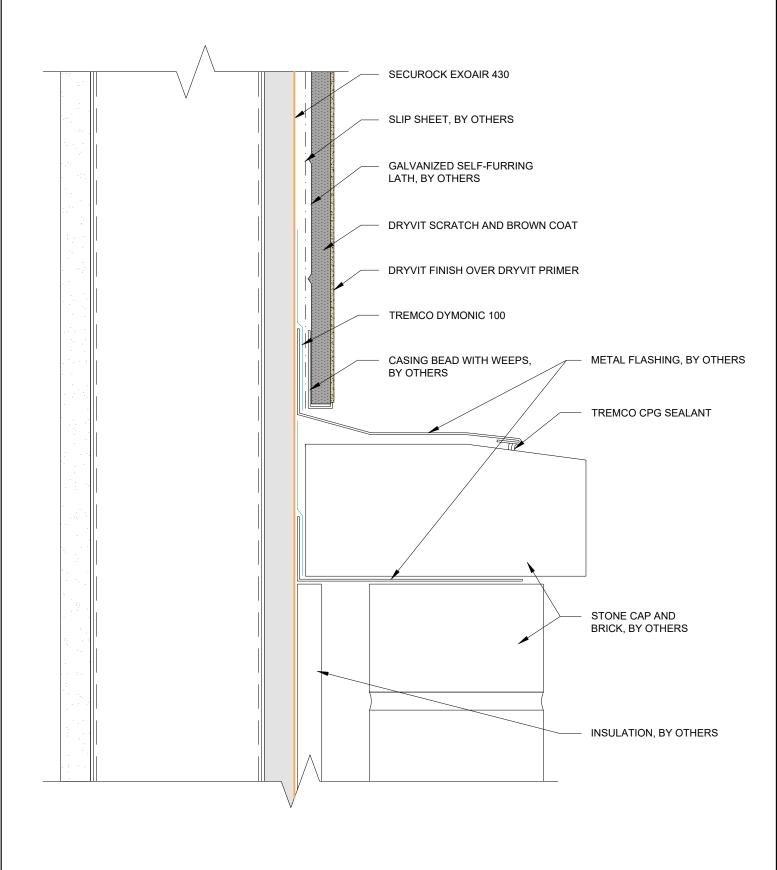






Detail: Two Piece Horizontal Expansion Joint			File Name:	
Drawn by: KAB	Checked by: 6" = 1'-0"	Scale: NTS	SCTC-SE430-25	
Revision #: 00	Revised by: -	Date: 1/17/2025	0010 02100 20	
www.tremcocpg.com				

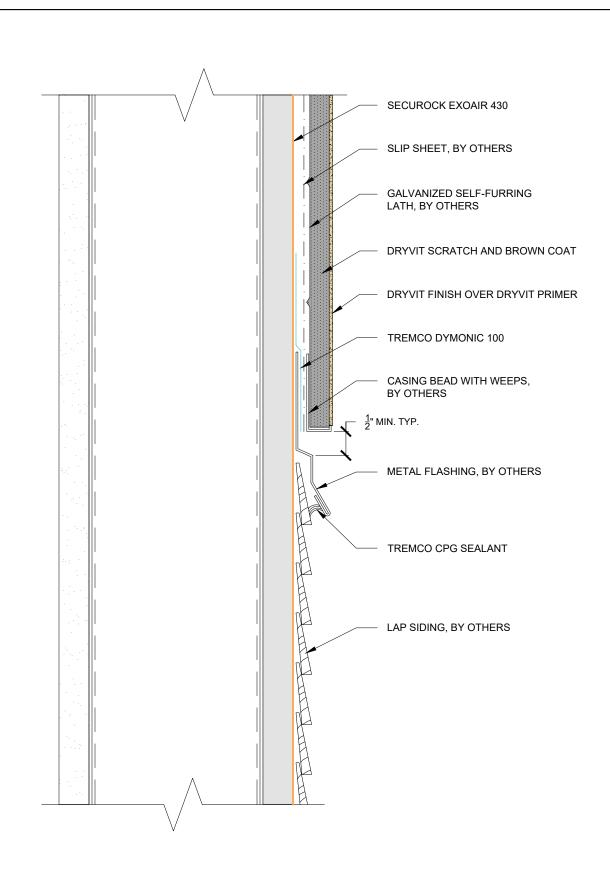






Detail: Horizontal Termination at Brick Wall			File Name:
Drawn by: KAB	Checked by: 6" = 1'-0"	Scale: NTS	SCTC-SE430-26
Revision #: 00	Revised by: -	Date: 1/17/2025	0010 02100 20
www.tremcocpg.com			







Detail: Horizontal Termination at Lap Siding			File Name:	
Drawn by: KAB	Checked by: 6" = 1'-0"	Scale: NTS	SCTC-SE430-27	
Revision #: 00	Revised by: -	Date: 1/17/2025	0010 02100 27	
www.tremcocpg.com				

